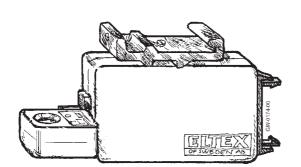
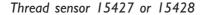
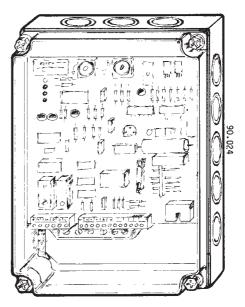
Thread Stop Motion for Quilting machines







Central control unit 15141

General description

This stop motion is designed to monitor the overthreads on a quilting machine. The system consists of three different parts.

A thread sensor to monitor each thread, one light switch or proximity switch to synchronise the system to the machine cycles and one central control unit. This unit will provide the power supply, send and receive signals from the other units and send a stop signal to the machine when a thread fault occurs.

Technical features

- Individual stop margin counter in each thread sensor, counting missing stitches in a row. If the stop margin, set on the central control unit is exceeded the machine will stop.
- An ON/OFF switch with a double function light indicator in each thread sensor, distinctively showing the status of the thread sensor.
 - Push button out, indicator off
 the thread sensor is off.
 - Push button in, indicator continuously on = the thread sensor is on.
 - Push button in, indicator flashing
 = this thread sensor has detected a fault and has stopped the machine.
- When machine starts and after a "jumping" sequence, the fault counter in each thread sensor is set to maximum stop margin (7 stitches). As soon as a stitch has been detected the fault counter will work according to the value set on the central control unit
 - This prevents false stops due to slack threads or low speed at machine start.
- The thread sensors are easily fitted on, and can easily be moved along a standard DIN rail, fitted on the machine.
- The thread sensors are connected in parallel with a 10-pole ribbon cable.

Technical specifications

Any quantity up to 100 thread sensors can be connected to one central control unit. The thread sensors can be fitted with a minimum spacing of 25 mm (20 mm on request).

Power supply 230, 290, 380, 440, or 550 V AC

Relay contact load $2 \times 1 \text{ A/I} 25 \text{ V AC or}$

2 x 2 A/ 30 V DC

Sensitivity setting The sensitivity of the thread sensors are commonly set

with a potentiometer in the central control unit.

Stop margin I–7 stitches, commonly set with a DIP-switch in the

central control unit.

Central control unit Grey polycarbonate with transparent lid.

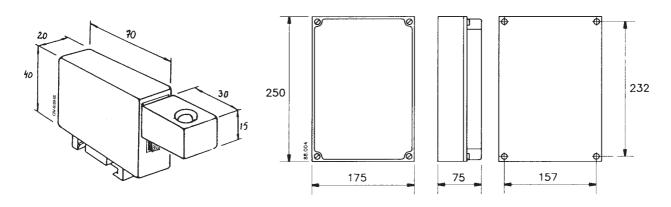
ON/OFF switches ON/OFF switch on the central control unit, inhibiting

stop from all thread sensors.

Individual ON/OFF switch on each thread sensor.

Eyelet Closed ceramic eyelet diameter 3 mm.

Dimensions



Thread sensor Central control unit



Box 608 • SE-343 24 ELMHULT • Sweden • Tel. +46 476 488 00 • Fax +46 476 134 00 E-mail: info@eltex.se • Web: www.eltex.se

ELTEX U.S. INC. P.O. Box 868 Greer, S C 29652-0868 USA Tel: 864-879-2131 In U.S. toll free 1-800-421-1156 Fax: 864-879-3734 Email: sales @ eltexus.com ELTEX MFG LTD Railway Road Templemore, Co. Tipperary Ireland Tel: 504-31433 Fax: 504-31002 Email: info@eltex.ie ELTEX OF SWEDEN GMBH c/o Frank Widmann e.K. Murgstrasse 13 DE-76337 WALDBRONN Germany Tel: 07243-767268 Fax: 07243-61216 Email: a.f. widmann@t-online.de POLSA-ELTEX S.L. Zamora, 103 - entlo 3 ES-08018 Barcelona Spain Tel: 093-309 00 17 Fax: 093-309 5945 Email: polsa@infonegocio.com